FUN FALL CRAFTS!



IO THEMED CRAFTS TO KEEP YOUR STUDENTS CREATING ALL SEASON LONG!



TEMPLATES FOR EACH CRAFT



Print on colored paper or have your students color the templates

© Miss kindergarten

EASY TO FOLLOW INSTRUCTIONS FOR EACH CRAFT

APPLE BASKET (RAFT

Celebrate fall and practice important kindergarten skills with this fun apple craft! Your students can practice sorting and counting apples as they place them in the basket.

Included in this resource are craft templates and step-by-step directions with pictures. There are 3 options for the basket included, you can choose which one works best for your students.

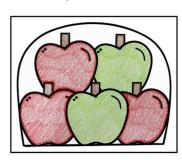
To get started, copy or trace the craft templates onto the correct colored paper.

You can also copy the templates onto white copy paper and have your students color them in directly.




IOW TO ASSEMBLE

r students the nplate and a reen crayon. m color some d and the ples green.




ue the ach apple or in on their ney will cut semi circle the apples the white



OMilliandergan

ASSEMBLE

e basket glue the so that the long the



bottom of urn it ut glue ery top pasket. let onto ce. Then te how les and ire in the



STEP-BY-STEP INSTRUCTIONS WITH PICTURES

© Miss kindergarter

whats included? WRITING PROMPTS



DIFFERENTIATED WRITING TEMPLATES ARE INCLUDED FOR SOME CRAFTS

BUNDLE & SAVE!

Create beautiful crafts all year long with 40 craft templates.



....backpack craftivicraft and writ

CRAFT TEMPLATES

YEAR LONG BUNDLE

EARTH GARDEN BUD FATHER'S DAY craft and writing.